








CONSTRUCTION BOARD

ITALIAN SHOWED

MOSAII



U-Tile DATASHEET

RESIN STONE

SHOWERTRAY
STANDARD OUTLET
&
Wall Panels

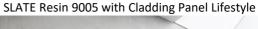
SLATE Resin Stone showertray with integrated waterproof mat - Colour - 9010



The U-Tile Resin Stone showertray consists of a cellular glass core with 4mm SOLID SURFACE resin stone covering. The edges are covered with an epoxy resin of the same colour to offer a solid appearance.

This combination allows the showertray to be very light weight for installation, but above all to have a designer anti-bacterial, mat surface finish, without joints. The technology also allows the product to have excellent expansion and contraction characteristics and insulation properties, which gives it a 10-year guarantee*. The product is available in several colours.

Custom RAL colours available on request.





3 Textures



5 Colours Available





7046 **GREY CLEAR**





GREY TAUPE



9005

^{*} Detail of the 10-year guarantee: Covers dimensional problems (eg: deformation, mechanical resistance) or functional problems (eg: regularity of slopes) provided that the installation instructions have been observed. The warranty excludes problems related to the wear of the products (eg. scratches, impact)

XXX denotes the Texture – GRAPHITE / SLATE / SKIN YYY denotes the Colour Number – Eg. 7015 = GREY

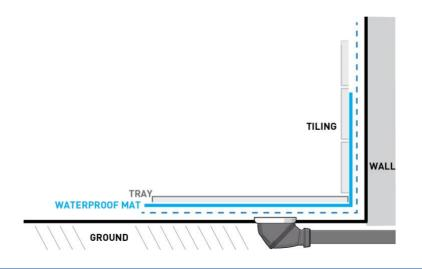
References and Dimensions

		TRAY				•		
			LENGTH	WIDTH	THICKNESS	DISPLACEMENT	WEIGHT	POSITION
REF	DESCRIPTION	FORMAT	(MM)	(MM)	(MM)	(MM)	(KG)	OF TRAP
RC 90 XXX YYY	XXX RESIN YYY 900 X 900 SHOWERTRAY WITH ULTRA-LOW-PROFILE TRAP	SQUARE FORMAT TRAP	900	900	25	83	16	450/450
RC 100 XXX YYY	XXX RESIN YYY 1000 X 1000 SHOWERTRAY WITH ULTRA-LOW-PROFILE TRAP		1000	1000	25	83	22	500/500
RC 12090 XXX YYY	XXX RESIN YYY 1200 X 900 SHOWERTRAY WITH ULTRA-LOW-PROFILE TRAP	RECTANGULAR BATH FORMAT TRAP	1200	900	30	88	24	450/320
RC 14090 XXX YYY	XXX RESIN YYY 1400 X 900 SHOWERTRAY WITH ULTRA-LOW-PROFILE TRAP		1400	900	30	88	26	450/320
RC 150100 XXX YYY	XXX RESIN YYY 1500 X 1000 SHOWERTRAY WITH ULTRA-LOW-PROFILE TRAP		1500	1000	30	88	35	500/320
RC 18590 XXX YYY	XXX RESIN YYY 1850 X 900 SHOWERTRAY WITH ULTRA-LOW-PROFILE TRAP		1850	900	35	93	40	450/320
XXXBOARD200/100-YYY	XXX BOARD YYY 200/100 DESIGNER WALL PANEL		2000	1000	10		15	
XXXBOARD250/100-YYY	XXX BOARD YYY 250/100 DESIGNER WALL PANEL		2500	1000	10		20	

Technical Characteristics

1	Į	

DESCRIPTION	TECHNICAL CHARACTERISTICS			
Weight	20 KG / m²			
Chemical Resistance	All Household Products			
Abrasion Resistance	Avoid abrasive products			
Product Guarantee	10 Years			
Product Maintenance	Supple Brush and soft sponge			
Grid Size	115 X 115mm			
Grid Finish	Stainless Steel			
Outlet Diameter	40mm			
Trap Displacement	58mm			
Total Displacement	88 – 93 mm			
Waterproofing	Integrated waterproof mat with 10 cm flap			





Installation on feet or studs not recommended. Recommended installation: Install on polystyrene or screed. Provide a strong peripheral platform